

IHJPAS Vol. 31 (3) 2018

# Study the Shapes of Nuclei for Heavy Elements with Mass Number Equal to (226\(\leq A\leq 252\)) Through Determination of Deformation Parameters for two Elements (U&Cf)

## Haider A. Zghaier

Council of Ministers / Iraqi Radioactive Sources Regulatory Authority
Sameera A. Ebrahiem
Hadeel Abdul Jabbar

Department of Physics, Collage of Education Ibn Al Haithem, University of Baghdad, Iraq, Baghdad samaeb85@gamil.com

Article history: Received 1 October 2018, Accepted 10 October 2018, Published December 2018

#### **Abstract**

The current paper focuses on the studying the forms of (even-even) nuclei for the heavy elements with mass numbers in the range from (A=226 - 252) for ( $^{226-240}_{92}$ U and  $^{244-252}_{98}$ Cf) isotopes. This work will consist of studying deformation parameters ( $\beta_2$ ) which is deduced from the "Reduced Electric Transition Probability" B(E2)  $\uparrow$  which is in its turn dependent on the first Excited State ( $^2$ ). The "Intrinsic Electric Quadrupole Moments" (non-spherical charge distribution) ( $Q_0$ ) were also calculated. In addition to that the Roots Mean Square Radii (Isotope Shift)  $< r^2 > ^{1/2}$  are accounted for in order to compare them with the theoretical results.

The difference and variation in shapes of nuclei for the selected isotopes were detected using 3D-plots for them (with symmetric axes); a 2D-plot were also used for each isotope to discriminate between them by the values of semi-major is equal (a) axes and semi minor is equal (b) axes.

Keyword: Nuclear Shape, Isotopes, Electric Transition, Semi minor, Deformation.

#### 1. Introduction

The state of the atomic of nucleus usually reflects the structure of the protons and neutrons shells from which it is shaped. In the case when the shells are completely filled, we attain a "magic" nucleus, which is spherical in form. Most nuclei have a tendency to be deformation on the basis that the shells are partially filled. Much of the shapes we encountered are either elongated (prolate) or flattened (oblate). These shapes can be modified between adjacent nucleus by capturing or give-away a proton or neutron. In some cases, it is sufficient re-configure the protons or neutrons within the same nucleus to change its shape. The same nucleus can therefore assume different shapes corresponding to states of different energy.

#### 2. Theoretical

#### 2.1. Nuclear Shape

In the stable state, the natural shape of nuclei is spherical. this configuration is the optimum shape to minimize the surface energy. Nevertheless, some small deformations can be



IHJPAS Vol. 31 (3) 20

observed, for instance, in area150 < A < 190. The shape irregularities can be presented using the ratio [1]:

$$\delta = \frac{\Delta R}{R} \tag{1}$$

R Is radius average of the nu

 $\Delta R$  is the differences between semi- minor and semi- major axes.

$$\Delta R = (b - a) \tag{2}$$

But the sphere  $\Delta R$  is equal zero.

#### 2.2. Nuclear Surface Deformations

The collective motion can be clarified as vibrations and rotations of nuclear surface of the (collective model) that was initially suggested by Bohr and Mottelson [2].

The quadrupole deformation parameter  $\beta_2$  is related to the spheroid axes [3]:

$$\beta_2 = \frac{4}{3} \sqrt{\frac{\pi}{5}} \frac{\Delta R}{R_{av}} = 1.06 \frac{\Delta R}{R_{av}} \tag{3}$$

Where: The average radius  $R_{av} = R_0 A^{1/3}$ .  $\Delta R$ : is the difference between both of the semi-major and minor axes. As long as the value of  $\beta_2$  is larger, the nucleus becomes more deformed.

## 2.3. The Root Mean Square Charge Radius (Isotopes Shift)

The stated efficacy of nuclear structure, (e.g. shell closures and initiation of deformity), can be referred to by one key nuclear information which can be represented by the root mean square (rms) of nuclear charge radius  $R = \langle r^2 \rangle^{1/2}$  with one of nuclear ground-state characteristics [4]. The root mean square (rms) of nuclear charge radius  $R = \langle r^2 \rangle^{1/2}$ , with one of nuclear ground-state properties, is considered the key nuclear materials information which refers to stated nuclear structure effectiveness, for instance: shell closures and a deformation starting. [4].This (rms) radius  $\langle r^2 \rangle^{1/2}$  can be directly driven from scattered electrons distribution; for a uniformly charged spherical shape, the radius of square charge distribution is  $\langle r^2 \rangle$  [5]:

$$\langle r^2 \rangle = \frac{3}{5} R^2 = \frac{3}{5} R_0^2 A^{2/3} > 100$$
 (4)

Where: A is mass number, R is the radius of the sphere, and  $R = R_0 A^{1/3}$ .

## 2.4. Electric Quadrupole Moment

The electric multi-pole moments can fairly represent the spatial distribution and charge allocation in a nucleus in a straight forward application of classical electrostatic principles [6]. Constant quadruple moments can be measured experimentally for a number of nuclei. A symmetrical axis oval shape can be anticipated for these nuclei. This classic configuration has guided the way for the definition of intrinsic quadruple moment as in the Equation (5) [7]:



$$Q_0 = \int d^3 \rho(r) (3z^2 - r^2) \tag{5}$$

Where:  $\rho(r)$  is proton's density of radial charge and r radius of charge,  $Q_0$  can be described as per Equation (6), given that it is calculated for a homogeneously charged ellipsoid, with a charge Ze and semi-axis (a) and (b) with later pointing along the (z) axis [8].

$$Q_0 = \frac{2}{5}Z(a^2 - b^2) \tag{6}$$

If the deviation from sphericity is not very large, the average radius: R = 1/2 (a + b) and  $\Delta R = (b - a)$  from Equation (2) can be presented and with  $\delta = \Delta R/R$ , from Equation (1), the quadrupole moment is [8]:

$$Q_0 = \frac{4}{5} Z R^2 \delta \tag{7}$$

The nucleus quadrupole distortion parameter values  $\delta$  calculated from the Equation (8) [9]:  $\delta = 0.75 \ Q_0/(Z\langle r^2\rangle)$  (8)

The semi-axes (a) and (b) are gained from the two following Equations (9 & 10) [10].

$$a = \sqrt{\langle r^2 \rangle (1.66 - \frac{2\delta}{0.9})} \tag{9}$$

$$b = \sqrt{5\langle r^2 \rangle - 2a^2} \tag{10}$$

## 2.5. Quadrupole Deformations

As a rule of thumb, nuclei with charge value Z or N deviating from the magic number are usually deformed. The most abundant type of deformation is in quadrupole. Accordingly, the nuclei shape may either be prolate or oblate where the quadrupole deformation has one symmetry axis (z) as shown in **Figure 1**. [11].

The Shape of nuclei deformation can be symmetrical, this can be explained by deformation factor  $\beta_2$  which in turn associated to quadrupole moment  $Q_0$ , this particular case which indicates a homogeneous distribution of charge [11,12]:

$$\beta_2 = \frac{\sqrt{5\pi}}{3} \frac{Q_0}{ZR_0^2} \tag{11}$$

Where: (*Z*) is the atomic number,  $R_0 = 1.2 \times A^{1/3}$  fm. And ( $\beta_2$ ) is the deformation parameter and ( $\beta_2 < 1$ ).

## 2.6. The Reduced Electric quadrupole Transition probability (E2) $\uparrow$

In isotopes, the conversion between different nuclear states through radioactive electromagnetic transformation is the ideal way attains stable nuclear structure, and an opportunity to study different structure models [14]. The transmission of B(E2) act as a decisive part in determining; the average lifetime of a nuclear state and nuclear deformation  $\beta_2$ . It is also responsible for the volume of essential electric quadrupole moment and the energy levels of low-lying nuclei. Highest moments and transmission forces of quadrupole indicate the participation of many nucleons in the combined effects [15]. In this case, the probability of reduced electric quadrupole transition B (E2)  $\uparrow$  from the spin 0<sup>+</sup> ground state to the first excited spin 2<sup>+</sup> state is specified by [16]:



$$B(E2:0^+ \to 2^+) = \frac{5}{16\pi} e^2 Q_0^2 \tag{12}$$

Where:  $B(E2) \uparrow$  is the reduced electric quadrupole transition probability in the unit of  $(e^2b^2)$  and  $Q_0$  is the intrinsic quadrupole moment in unit of barn (b).

The values of  $B(E2) \uparrow$  are required as an experimental measures independent on nuclear model used. Nevertheless, if the model in hand believed to be dependent on the measured quantity is very useful and it represents the deformation parameter  $(\beta_2)$ . If charge distribution is thought to be uniform reaching up to the distance  $R(\theta, \varphi)$  and charge value at zero is below  $(\beta_2)$  can be associated with  $B(E2) \uparrow$  through the Equation (13) [17]:

$$\beta_2 = (4\pi / 3ZR_0^2)[B(E2) \uparrow /e^2]^{\frac{1}{2}}$$
(13)

$$R_0^2 = \left(1.2 \times A^{\frac{1}{3}} \text{fm}\right)^2 = 0.0144 A^{2/3} b$$
 (14)

In accordance with the global system, the energy acknowledgement E (KeV) of the  $2^+$  state is whole that is required of creating a prediction for the corresponding  $B(E2) \uparrow (e^2b^2)$  value [15]:

$$B(E2) \uparrow = 2.6 \times E^{-1} Z^2 A^{-\frac{2}{3}} \tag{15}$$

## 3.Result

## 3.1. Deformity Parameters $(\beta_2)$

The deformations factor for the Uranium and Californium isotopes  $\beta_2$  can be derived from  $B(E2) \uparrow$  (Miniature Electric Transition Probability) of even-even nucleus by the application of Equation (13).

- Miniature Electric Transition Probability  $B(E2) \uparrow: 0^+ \to 2^+$  from the ground  $0^+$  to the first excited of  $(2^+)$  states calculated by using Equation (15). The energy E(KeV) of the first excited states  $(2^+)$  was obtained from the references (18).
- Average Nuclear Radius  $R_0^2$  calculated using Equation (14).

## 3.2. Deformity Parameters: $(\delta)$

Another methodology to calculate deformation parameters ( $\delta$ ) is available by utilizing the actual quadrupole moments  $Q_0$  in Equation (8). To assess this method, the following variables need to available:

- $\langle r^2 \rangle$  which is calculated from Equation (4) for A > 100.
- $Q_0$  of nuclei were calculated from the Equation (11).

All these values were classify in Tables 1 and 2.

The major and minor axes (a and b) were calculated using Equations (9 and 10), respectively, The difference between them  $\Delta R$  was calculated using Equations (1 - 3), respectively. The results are shown in **Tables 3. and 4**.



Table 1. Mass Number of Isotopes (A), Neutron Number (N), Gamma Energy of the First Excited State  $2^+(E_\gamma)$ , Nuclear Average Radius ( $R_0^2$ ), Reduced Electric Transition Probability B(E2)↑ in unit of  $e^2b^2$ , Intrinsic Quadrupole Moment ( $Q_o$ ) in unit of barn, and Deformation Parameters ( $β_2$ , δ) for  $g_2U$  Isotopes.

(A)  $E_{\nu}(KeV)$ Theoretical Value Present Work [19] **B(E2)**↑  $B(E2)\uparrow e^2b^2$  $\beta_2$  $R_0^2$  $Q_o(b)$  $\beta_2$ δ e<sup>2</sup>b<sup>2</sup> For **SSANM** [32] 92 226 134 80.5 10 0.2280 0.5343 7.3680 8.6064 0.2313 0.2084 7.161 136 228 59 10 7.966 0.2391 0.5374 9.9940 10.0235 0.2678 0.2413 0.2555 230 51.72 4 8.793 0.2498 0.5406 11.3346 0.2836 138 10.6746 232 140 47.522 7 9.580 0.2592 0.5437 12.2520 11.0982 0.2931 0.2641 234 142 43.498 1 10.310 0.2674 0.5468 13.3230 11.5731 0.3039 0.2739 0.2955 236 144 45.242 3 0.2731 0.5499 12.7370 11.3157 0.2663 10.880 44.91 3 11.210 0.2756 0.5530 12.7591 11.3256 0.2941 0.2650 238 146 240 148 45 1 11.490 0.2775 0.5561 12.6628 11.2827 0.2913 0.2625

**Table 2.** Mass Number of Isotopes (A), Neutron Number (N), Gamma Energy of the First Excited State  $2^+(E_\gamma)$ , Nuclear Average Radius ( $R_0^2$ ), Reduced Electric Transition Probability B(E2) $\uparrow$  in unit of  $e^2b^2$ , Intrinsic Quadrupole Moment ( $Q_o$ ) in unit of barn, and Deformation Parameters ( $\beta_2, \delta$ ) for  $g \in S$ 0 for  $g \in S$ 1.

in that of ours, and Beformation I drameters (p2,0) 1019801 150topes.											
<b>(Z)</b>	(A)	(N)	E <sub>γ</sub> (KeV)	Theoretica	l Value	Present Work					
			[19]	B(E2)↑ e <sup>2</sup> b <sup>2</sup>	$\beta_2$	$R_0^2$	B(E2)↑ e <sup>2</sup> b <sup>2</sup>	<b>Q</b> <sub>o</sub> (b)	$\beta_2$	δ	
				For			, , ,				
				SSANM							
				[32]							
98	244	146	40 2	14.970	0.2941	0.5623	15.9872	12.6776	0.3039	0.2739	
	248	150	41.53 6	15.510	0.2961	0.5684	15.2322	12.3746	0.2935	0.2645	
	250	152	42.722	15.680	0.2962	0.5715	14.7281	12.1681	0.2870	0.2587	
	252	154	45.72 5	15.840	0.2961	0.5745	13.6894	11.7312	0.2753	0.2481	

**Table 3.** Mass number (A), Neutron Number (N), Root Mean Square Radii  $< r^2 >^{1/2}$ , Major and minor axes (a, b) and the difference between them ( $\Delta$  R) by three methods for ( $_{92}$ U) Isotopes

<b>(Z)</b>	(A)	( <b>N</b> )	Theoretical	Present Work						
			Value							
			$\langle r^2  angle^{1/2}$	$\langle r^2 \rangle^{1/2} fm$	a(fm)	b(fm)	$\Delta R_1 (fm)$	$\Delta R_2 (fm)$	$\Delta R_3 (fm)$	
			<b>fm</b> [18]							
92	226	134		5.8017	2.6424	3.8787	1.3585	1.2363	1.5951	
	228	136		5.8188	2.5646	3.9924	1.5776	1.4278	1.8523	
	230	138		5.8357	2.5323	4.0440	1.6752	1.5117	1.9669	
	232	140		5.8526	2.5138	4.0774	1.7366	1.5636	2.0390	
	234	142	5.8291	5.8694	2.4920	4.1142	1.8058	1.6222	2.1202	
	236	144	5.8431	5.8860	2.5154	4.0958	1.7606	1.5804	2.0672	
	238	146	5.8571	5.9026	2.5222	4.0975	1.7572	1.5753	2.0632	
	240	148		5.9191	2.5322	4.0953	1.7457	1.5631	2.0496	

**Table 4.** (A) Mass number, (N) Neutron Number,  $\langle r^2 \rangle^{1/2}$  Root Mean Square Radii, (a, b) Major and minor axes and the difference between them ( $\Delta$  R) by three methods for (98Cf) Isotopes.

( <b>Z</b> )	( <b>A</b> )	(N)	Theoretical Value	Present Work							
			$\langle \mathbf{r}^2 \rangle^{1/2}$ fm [18]	$\langle \mathbf{r}^2 \rangle^{1/2}$ fm	a (fm)	b (fm)	Δ R <sub>1</sub> (fm)	Δ R <sub>2</sub> (fm)	$\Delta R_3$ (fm)		
98	244	146		5.9518	2.5094	4.1430	1.8313	1.6336	2.1501		
	248	150		5.9841	2.5410	4.1240	1.7779	1.5830	2.0874		
	250	152		6.0002	2.5596	4.1107	1.7435	1.5512	2.0471		
	252	154		6.0161	2.5905	4.0816	1.6765	1.4911	1.9683		

#### 4. Discussion

The present study focuses on nuclei characterized by even-even form for the heavy elements with mass numbers equal to  $(226 \le A \le 252)$ , which were included in deformation parameters study  $(\beta_2 \& \delta)$  derived from the  $B(E2) \uparrow$  and  $Q_0$  values.

It is found that the first excited state energy levels  $2^+$  of these nuclei (which show a collective behavior), begin to change smoothly when the mass number A increases, and the nucleons outside the core polarize either the whole or partial vibrations of the core to one direction and permanent deformation of the nucleus can be acquired.

Also from evident $\langle r^2 \rangle^{1/2}$ , it was noticed that the increase in  $\langle r^2 \rangle^{1/2}$  values is comparable with (A) increase. For evaluation reasons, it was noticed that the the calculated values of present work  $\langle r^2 \rangle^{1/2}$  nicely correlated with experimental values of  $\langle r^2 \rangle^{1/2}$  in Ref [18]. Also, the values of  $(\Delta R)$  were calculated using three different methods, and it was found that these results were fairly close.

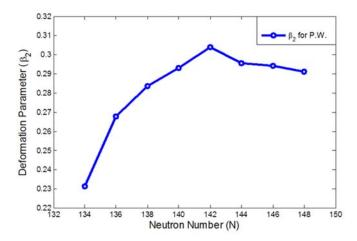
# 4.1. Uranium isotopes $^{226-240}_{92}U$

In Table 1 [19], stated that the minimum value of  $(\beta_2 = 0.2313)$ , corresponding to the energy of the first excited state  $(E_{\gamma} = 80.5 \text{ MeV})$  for (U-226), and the highest is  $(\beta_2 = 0.3039)$  corresponding to the of the first excited state energy [20]  $(E_{\gamma} = 43.498 \text{ KeV})$  for (U-234). Other values are ranging between these values as shown in the **Figure 1**. It is also noted that these values of  $(\beta_2)$  are considered large values, which means large deformed shapes as shown in **Figures (3. & 5.)**, corresponds small values of the first excited state energies (the gaps between shells are low spaces), also the number of nucleons in the subshell outside closed shell are filled with many nucleons and the collective motion of these nucleons will be rotational motion. On the other hand, and  $(Q_0)$  are significant.

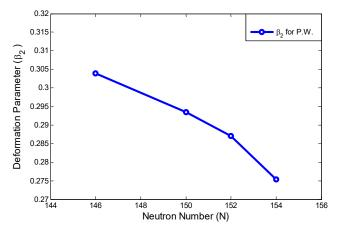
# 4.2. Californium isotopes 244-252 Cf

**Table 2.** shows that there are four isotopes chosen form this element, the highest value of the deformation parameter belongs to  $\binom{244}{98}Cf$  and equals to  $(\beta_2 = 0.3039)$ , corresponding to the first excited state energy  $(E_{\gamma} = 40 \text{ KeV})$ . And the lowest value of the deformation parameter belongs to  $\binom{252}{98}Cf$  equals to  $(\beta_2 = 0.2753)$  corresponds to the energy of the first excited state  $(E_{\gamma} = 45.72 \text{ KeV})$ . **Figure 2.** shows this behavior. Also we note that the number of nucleons  $(Z = 98, 244 \le N \le 252)$  that fill the shells outside closed shell are large, the energy values of the first excited state of the selected Californium isotopes are considered very small if compared with the energy of the closed shell (the distances between the ground

state and the first excited state are small so that the transition of the nucleons between these two states is very easy). Therefore, the values of the reduced electrical transition will be large. In addition to that, the values of intrinsic electric Quadrupole moments are large too. All these factors work to make the deformation parameters large, which in turn make the nuclei of these isotopes permanently deformed, and elliptical shapes as shown in **Figure 4.** In addition, the collective motion of nucleons in the external orbits is rotational motion.



**Figure 1.** Deformation Parameter ( $\beta_2$ ) value of the (92U) Isotopes as function of neutron Number.



**Figure 2.** Deformation Parameter ( $\beta_2$ ) value of the (98Cf) Isotopes as function of neutron Number.

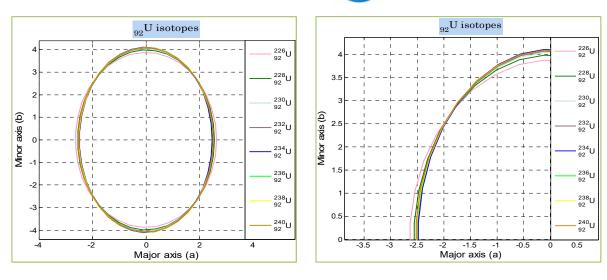
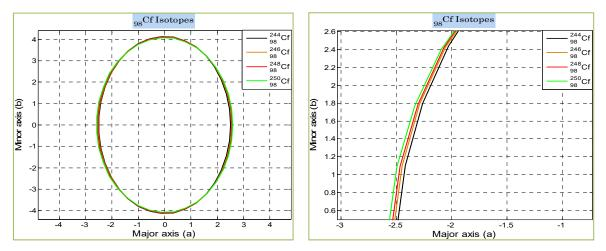


Figure 3. Shapes of axially symmetric quadrupole deformation for  $_{92}U$  isotope from major (a) and minor (b) axes.



**Figure 4.** Shapes of axially symmetric quadrupole deformation for  $_{98}Cf$  isotope from major (a) and minor (b) axes.

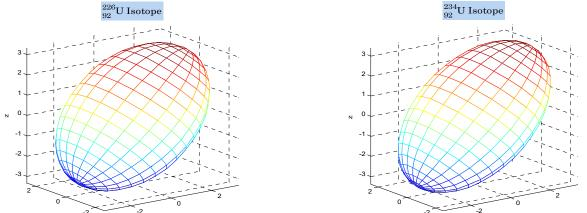


Figure 5. Axially-symmetric quadrupole deformations, the prolate shape of Nucleus with (x = y < z) (where z is the minor axis (b) (symmetric axis) and (x, y) are major axes (a) for the U isotopes.

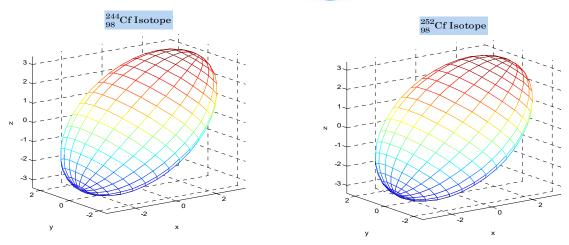


Figure 6. Axially-symmetric quadrupole deformations, the prolate shape of Nucleus with (x = y < z) (where z is the minor axis (b) (symmetric axis) and (x, y) are major axes (a) for Cf isotopes.

#### 5. Conclusions

From the results and the Figures of 2D and 3D shapes of the nuclei we conclude the following:

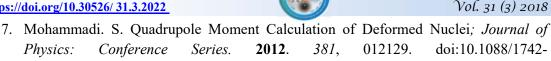
- It is found that the energy of the first excited state (2<sup>+</sup>) of these nuclei begin to change smoothly when the mass number A increases, and the nucleons outside the core polarize either the whole or partial vibrations of the core to one direction and permanent deformation of the nucleus can be acquired and the nuclei are stable and non-spherical shape.
- Far from magic numbers, the motion of the nucleons out of closed shell will be rotational motion and the nucleus will be more distorted especially in the region  $(242 \le A \le 252)$ .
- The prolate shape is the dominant form of deformed nuclei.

#### References

- 1. Wong, S. S. M. *Introductory Nuclear Physics;* Second Ed.; WILEY-VCH Verlag GmbII Co. KGaA, Weinheim 2004.
- 2. Bohr, A.; Mottelson, B. R.; Nuclear *structure,.II Nuclear Deformations*; World Scientific Publishing Co. Pte. Ltd 1998.
- 3. Roy, R. R.; Nigam, B.P.; *Nuclear Physics Theory and Experiment*; John Wiley Sons: INC. 1967.
- 4. Greiner, W. and Maruhn, J. A.; *Nuclear Models*. Springer- Verlag Berlin Heidelberg. 1996.
- Boboshin. I.; Boboshin. B.; Orlin, S. V.; Peskov. N.; Varlamov. V.; Investigation of Quadrupole Deformation of Nucleus and its Surface Dynamic Vibrations International Conference on Nuclear Data for Science and Technology. 2007 doi: 10.1051/ndata:07103.65-68.
- 6. Neyens. G. Nuclear magnetic and quadrupole moments for nuclear structure research on exotic nuclei; *IOP Publishing Ltd.* Printed in the UK Rep. Prog. Phys. **2003**, *66*, 633–689.

6596/381/1/012129.





- 8. Henley, E. M.; Garcia, A. *Subatomic Physics*; 3rd ed.; World Scientific Publishing Co. Pte. Ltd. 2007.
- 9. Boboshin, I.; Ishkhanov, B.; Komarov,S. Investigation of quadrupole deformation of nucleus and its surface dynamic vibrations; International Conference on Nuclear Data for Science and Technology: CEA, published by EDP Sciences **2008**.
- 10. Abdul wahab. R. A. Deformation parameters and nuclear radius of Zirconium (Zr) isotopes using the Deformed Shell Model. Wasit Journal for Science & Medicine. **2009**, *2*, *1*, 115 125
- 11. Basdevant, J. L; Rich, J.; Spiro, M. *Fundamentals in Nuclear Physics*; from Nuclear Structure to Cosmology; Springer Science+Business Media, Inc: 2005.
- 12. Ertugrala. F.; Guliyev. E.; Kuliev. A.A. Quadrupole Moments and Deformation Parameters of the <sup>166-180</sup>Hf, <sup>180-186</sup>W and <sup>152-168</sup>Sm Isotopes. **2015**, doi: 10.12693/A Phys. Pola. 128.B-254, Acta Physica Polonica A.
- 13. Margraf. J; Heil, R.D; Kneissl, U. and Maier, U. Deformation dependence of low lying M1 strengths in even isotopes, physical review. **1993**, 47, 4.
- 14. Bohr, A.; Mottelson, B. R. Nuclear Structure, Volume II: *Nuclear Deformations*. *World Scientific*, Singapore 1998.
- 15. Raman. S; Nestor. C. W; Tikkanen. P. At. Data Nucl. Tables. 2001, 78, 1.
- 16. Haberichter, M; Lau, P. H. C.; Manton, N. S. *Electromagnetic Transition Strengths for Light Nuclei in the Skyrme model*. Kent Academic Repository. 2015.
- 17.Raman, S. A. Tale of Two Compilations: Quadrupole Deformations and Internal Conversion Coefficients Journal of Nuclear Science and Technology, 2002. 450-454, doi: 10.1080/00223131.10875137.
- 18. Angeli. a. I; Marinova. K.P. Table of experimental nuclear ground state charge radii; An update. Atomic Data and nuclear Data Table 99, Elsevier Inc: **2013**, 69-95.
- 19. Fireston. R.B. an Shirly. V.S.; "Table of Isotopes eighth edition", Newyork. 1999, 99.
- 20. Mjebal. H. J.; Jarallah. N. T.; Ebrahiem S. A.; Rabee. R. F. Theoretical Calculation of The Binding And Excitation Energies For 30 Using Shell Mode And Perturbation Theory. Ibn Al-Haitham Jour. for Pure & Appl. Sci. **2013**, *26*, *3*.
- 21. Ebrahiem. S. A.; Zghaier. H. A. Estimation of geometrical shapes of mass-formed nuclei (A=102-178) from the calculation of deformation parameters for two elements (*Sn & Yb*); **2018** IOP Publishing, *1003*, *1*, 012095.